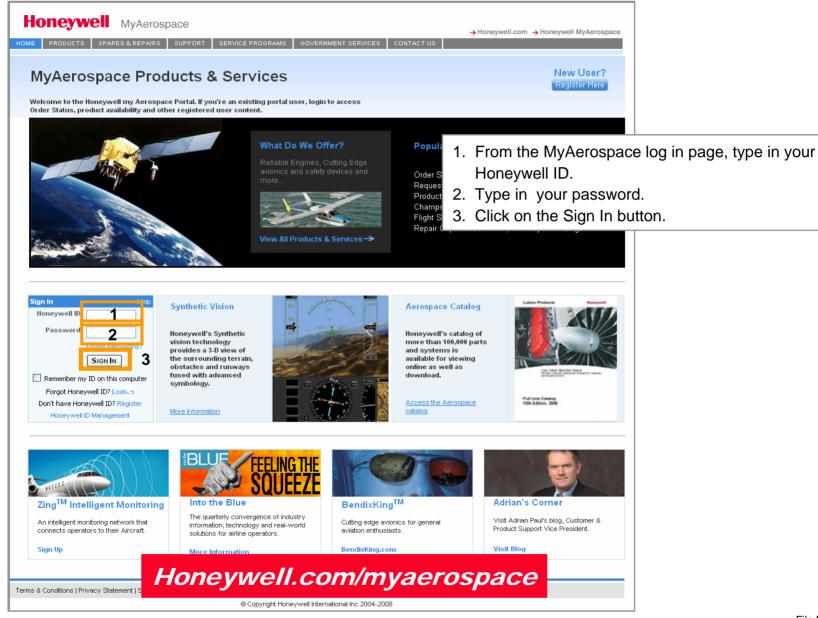
# MyAerospace MSP Contracts & Reporting Training

- Report usage
- Make payments
- View invoices
- Manage contracts

#### **Honeywell**

# Log Into MyAerospace



## **Access Service Programs**

#### **Honeywell**



Welcome, Cindy | Order Status | My Account | Logout → Honeywell.com → Honeywell MyAerospace

HOME

SPARES & REPAIRS

SUPPORT

GOVERNMENT SERVICES

CONTACT US

## MyAerospace Products & Services

4. Click on Service Programs.

Welcome to the Honeywell my Aerospace Portal. If you're an existing portal user, login to access Order Status, product availability and other registered user content.



#### What Do We Offer?

Reliable Engines, Cutting Edge avionics and safety devices and



View All Products & Services →

#### **Popular Destinations**

Order Status New! Request Quote Product Catalog Champs (Warranty) Flight Support Services Repair Capabilities

Tech Pubs Submit PO Training Solutions Navigation database Engine Maintenance Repair Findings

#### MyAerospace

Welcome, Cindy

Logout

#### Synthetic Vision

Honeywell's Synthetic vision technology provides a 3-D view of the surrounding terrain, obstacles and runways fused with advanced symbology.

More Information



#### Aerospace Catalog

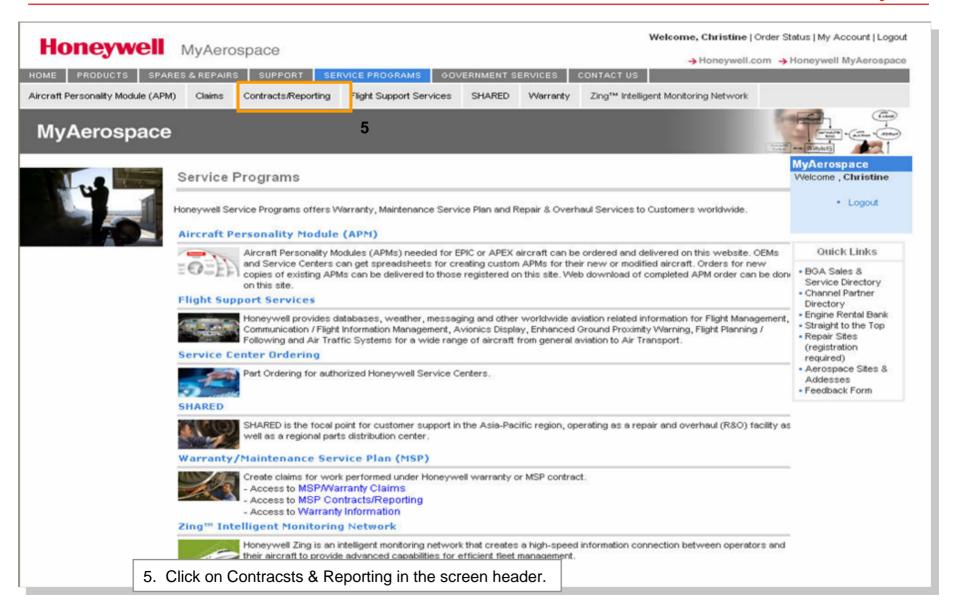
Honeywell's catalog of more than 100,000 parts and systems is available for viewing online as well as download.

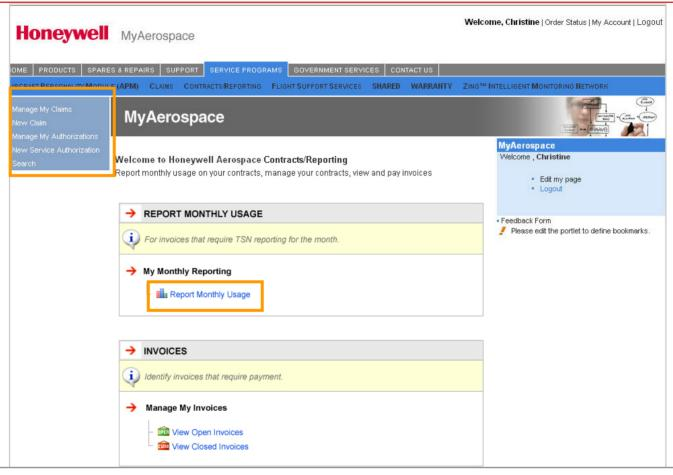
Access the Aerospace catalog



## **Accessing Contracts and Reporting**

#### Honeywell





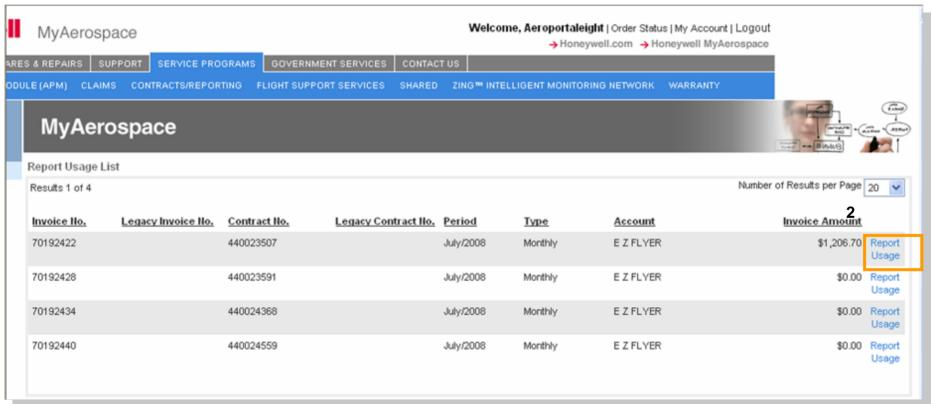
NOTE: When navigating in MyAerospace, use the navigation buttons provided. Do NOT use the Browser back button. From this screen you can navigate to Report usage, Invoices or Contract information by using the menu on the left side of the screen or by clicking on a link in the center of the screen.

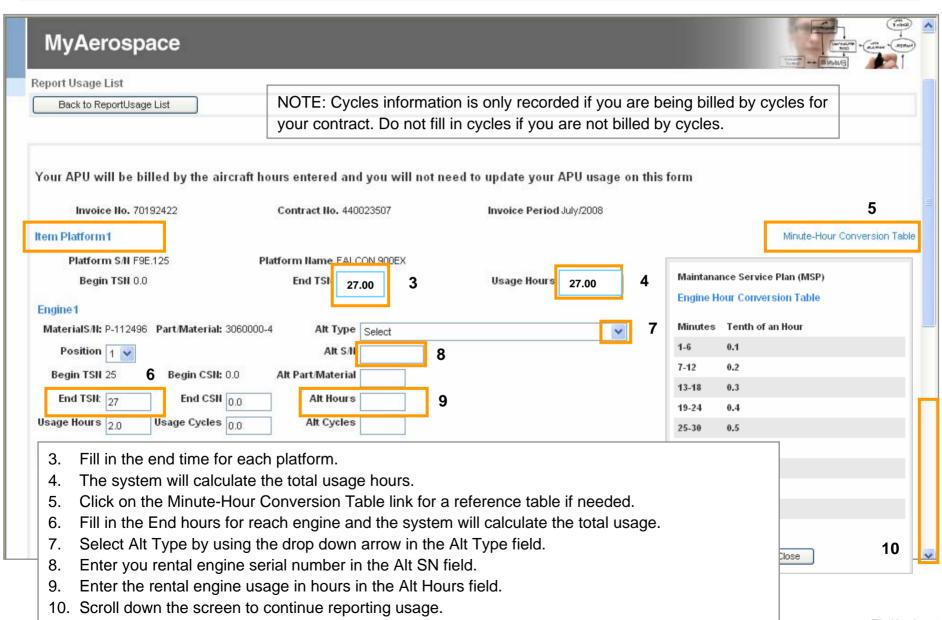
1. To report usage, click on the Report Monthly Usage link in the center of the screen.





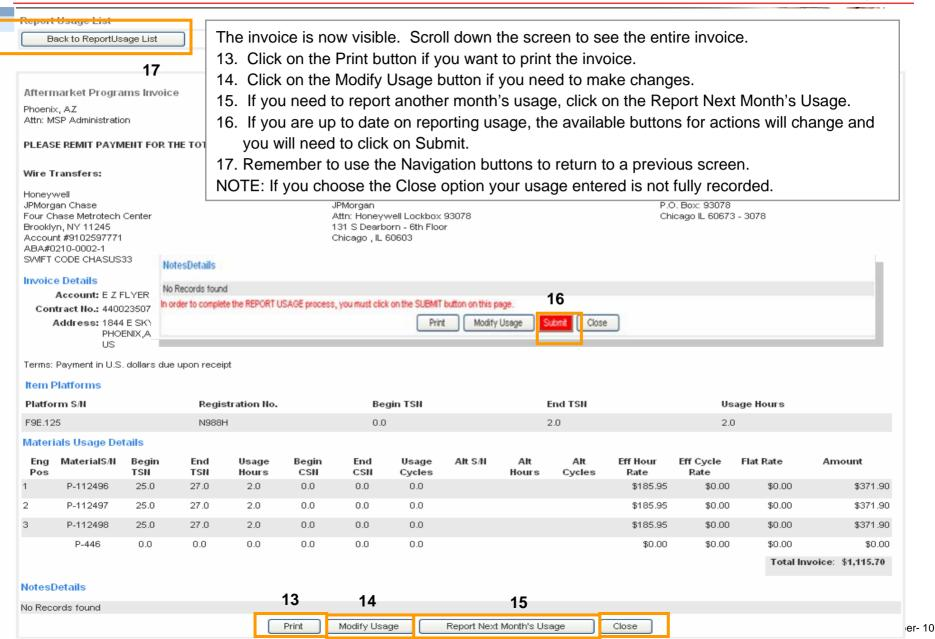
2. Click on the Report Usage link to the right of the invoice line to open the reporting form.





Engine3			
MaterialS/N: P-112498	Part/Material: 3060000-4	Alt Type	Select
Position 3 🗸		Alt S/N	
Begin TSN 25	Begin CSN: 0.0	Alt Part/Material	
End TSN: 27	End CSN 0.0	Alt Hours	
Usage Hours 2.0	Usage Cycles 0.0	Alt Cycles	
APU4			
MaterialS/N: P-446	Part/Material: 3800188-2	Alt Type	Select
		Alt S/N	
Begin TSN 0	Begin CSN: 0.0	Alt Part/Material	
11 End TSN 2	End CSN 0.0	Alt Hours	
Usage Hours 0.0	Usage Cycles 0.0	Alt Cycles	12
			Continue Cancel
			Continue

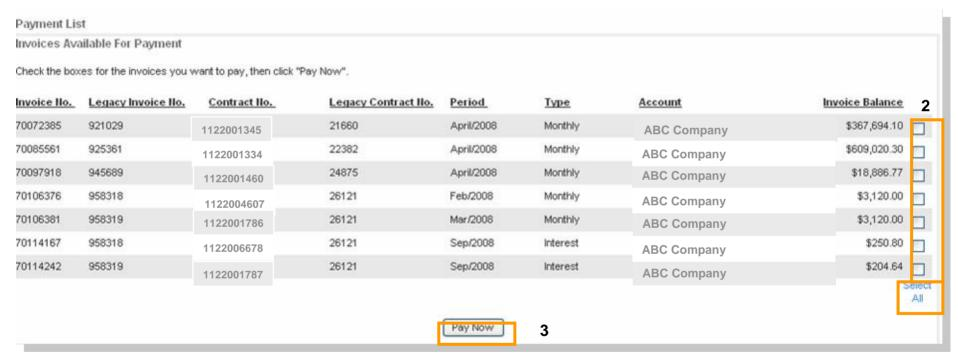
- 11. For APU's fill in hours only if your APU is billed by operating hours.
- 12. Click on the Continue button.



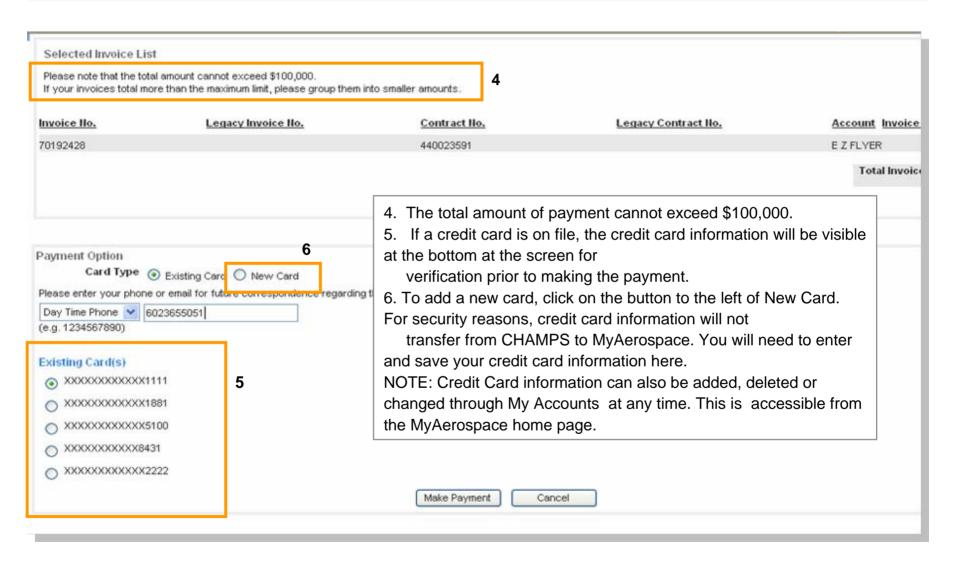
## Make a Payment

#### Honeywell

- View Invoices
  Manage My Contracts
  Make Payment
  1
- 1. To make a payment, click on Make Payment in the left menu.
- 2. You can select one, multiple, or all invoices for payment.
- 3. Click on Pay Now after making the selection.

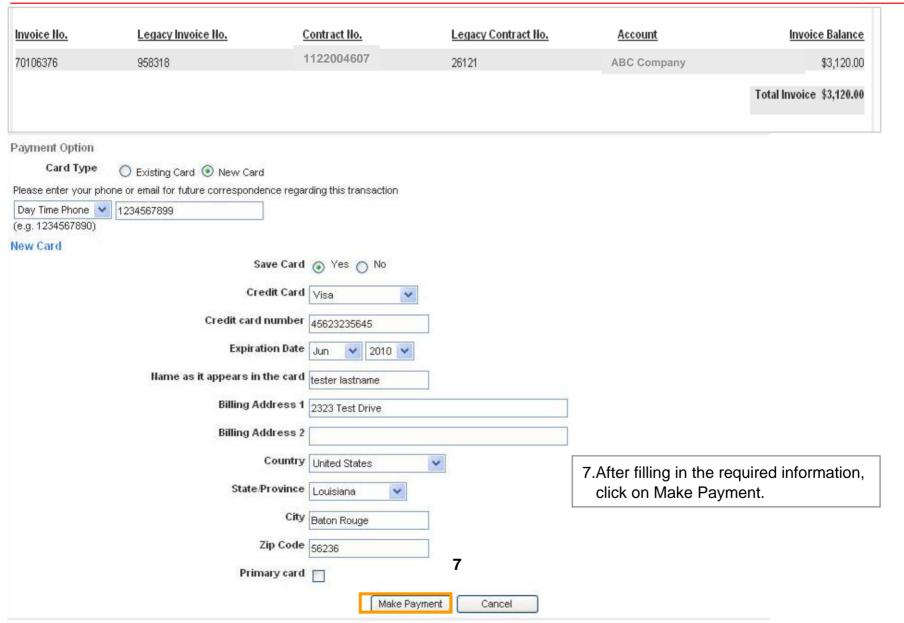


# Make a Payment



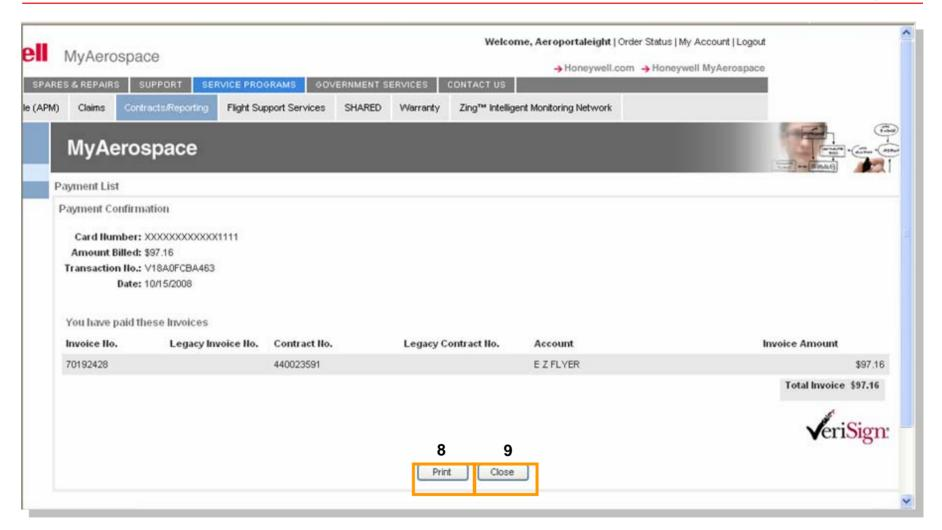
## Make a Payment New Credit Card

## **Honeywell**



# **Payment Confirmation**

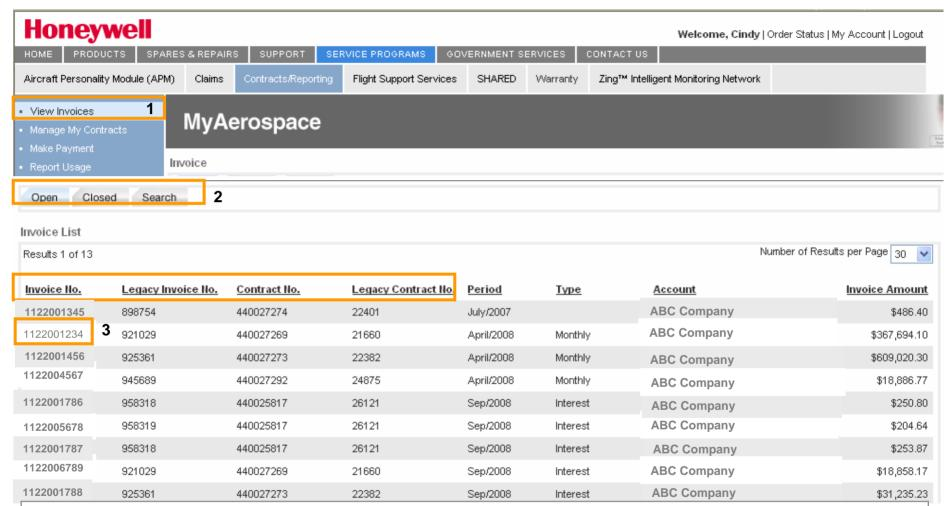
## **Honeywell**



- 8. The system will provide a confirmation of your payment. To print the confirmation, click on the Print button.
- 9. Ciick on the Close button to close the screen.

## **View Invoices**

#### Honeywell



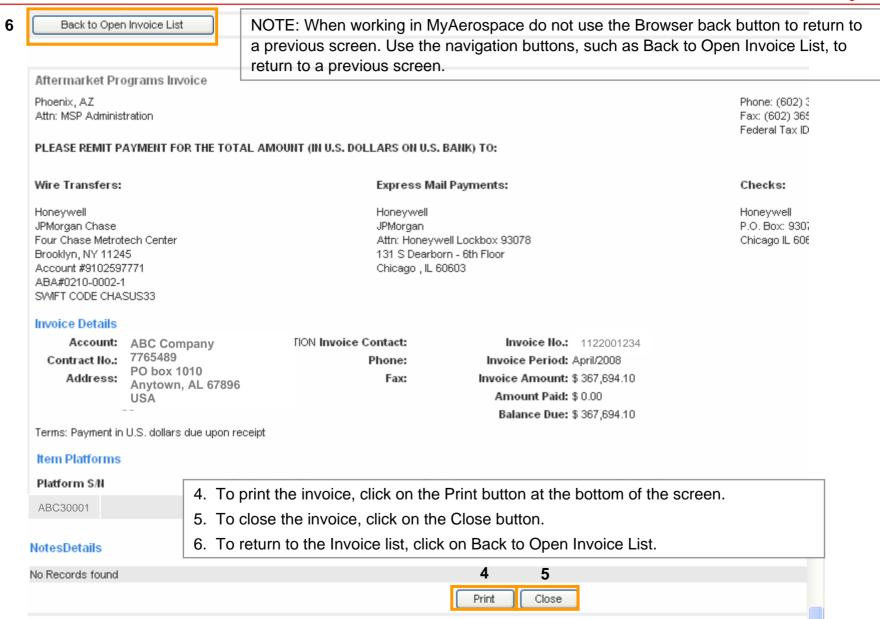
- 1. By clicking on View Invoices in the left menu you will see all of your Open invoices.
- 2. You can also view closed invoices and search for invoices by clicking on the appropriate tab.

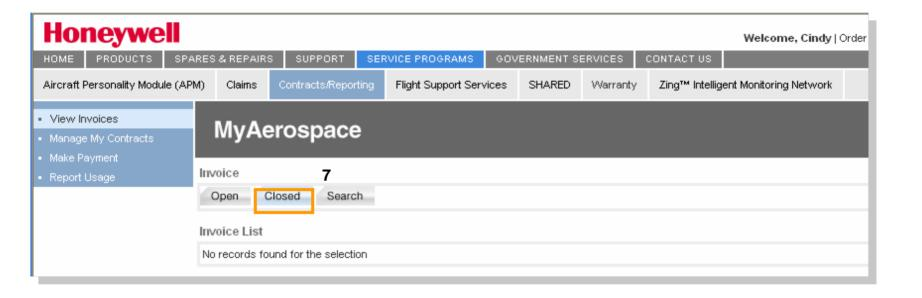
NOTE: The system change has created new numbers, but you can still find information using the legacy numbers.

3. Click on the invoice number in the Invoice Number column to see the invoice.

## **View Open Invoices**

## **Honeywell**

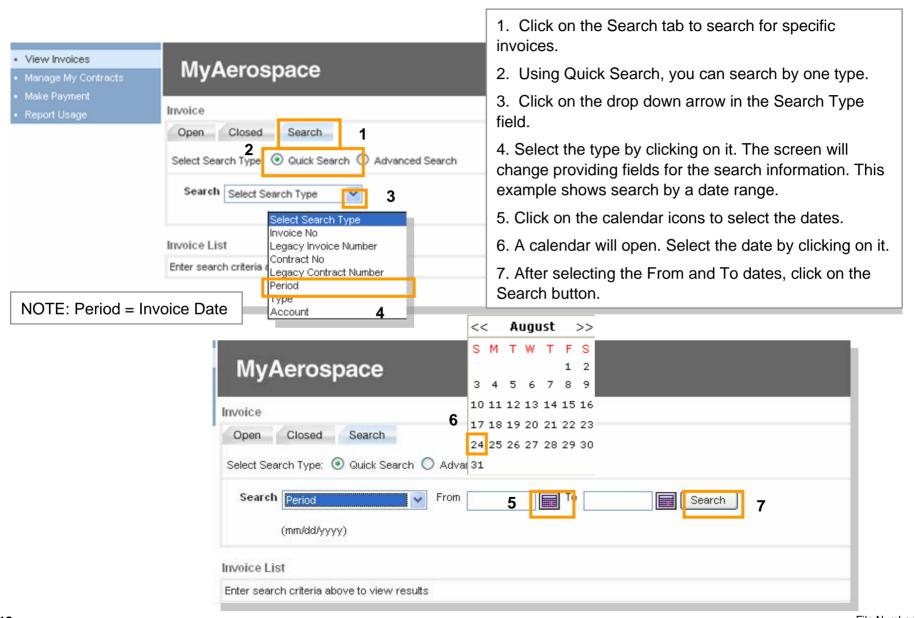




7. Click on the Closed tab to view Closed invoices. In this example, you see that there are not any closed invoices.

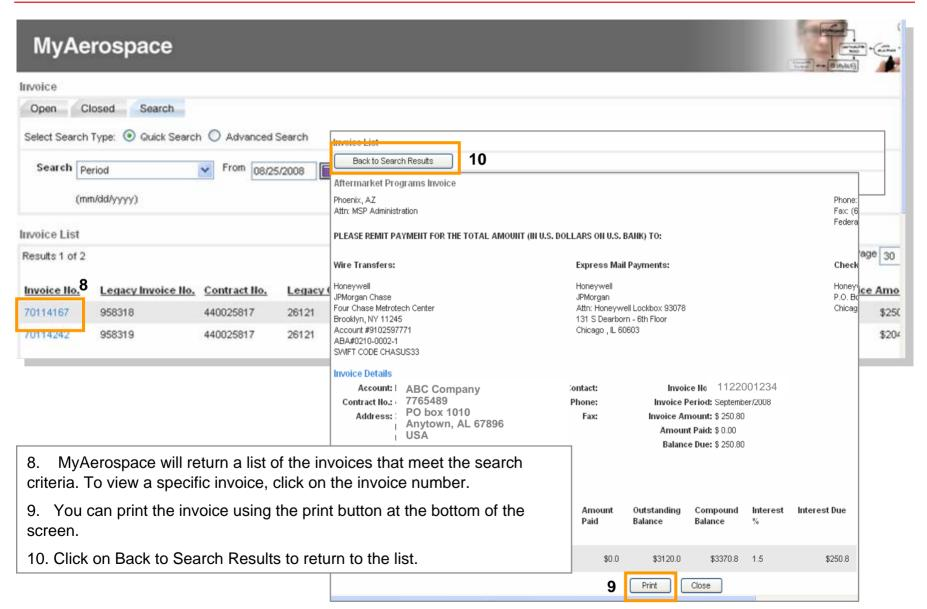
## **Quick Search Invoices**

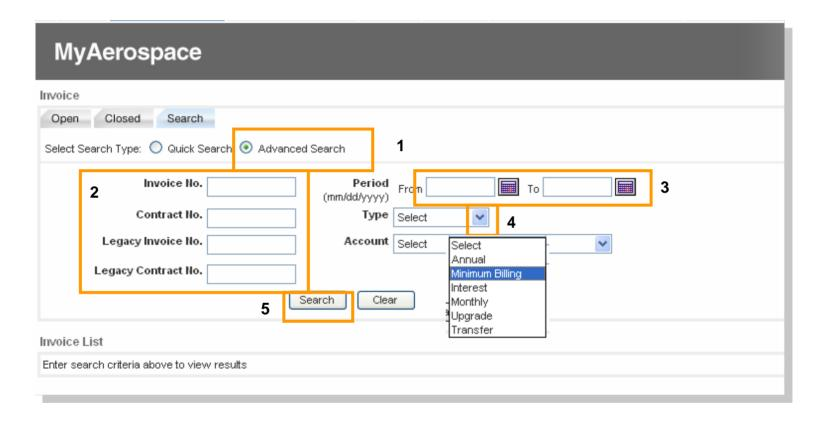
#### Honeywell



## **Quick Search for Invoices**

#### Honeywell



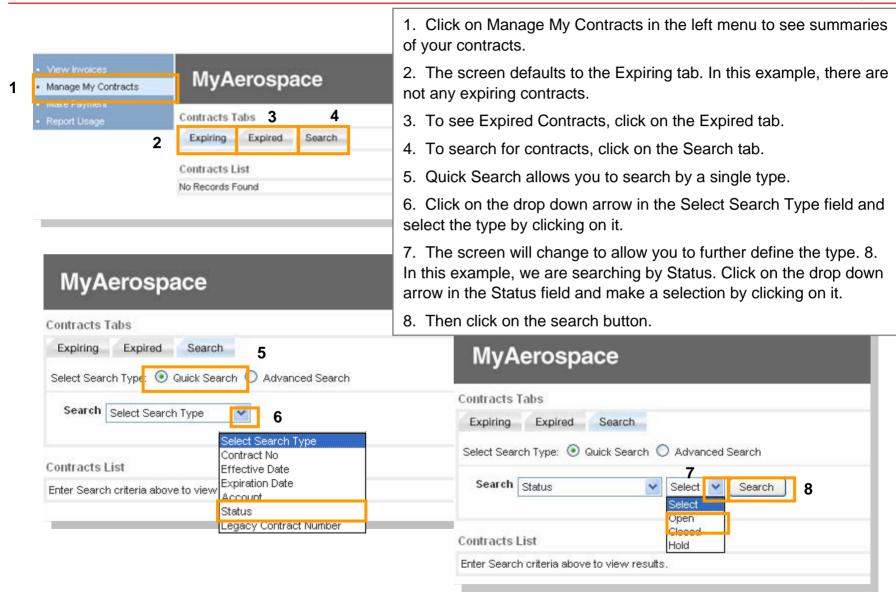


- 1. Advanced Search allows you to search by multiple parameters.
- 2. You can search by either legacy or new Invoice and contract numbers.
- 3. You can also search by time period.
- 4. And you can select Type of Contract.
- 5. After entering the information into the Search fields, click on the Search button.

MyAerospace will return a list of invoices that meet the search criteria.

# **Manage Contracts**

## Honeywell



## **View Contract Summaries**

#### **Honeywell**

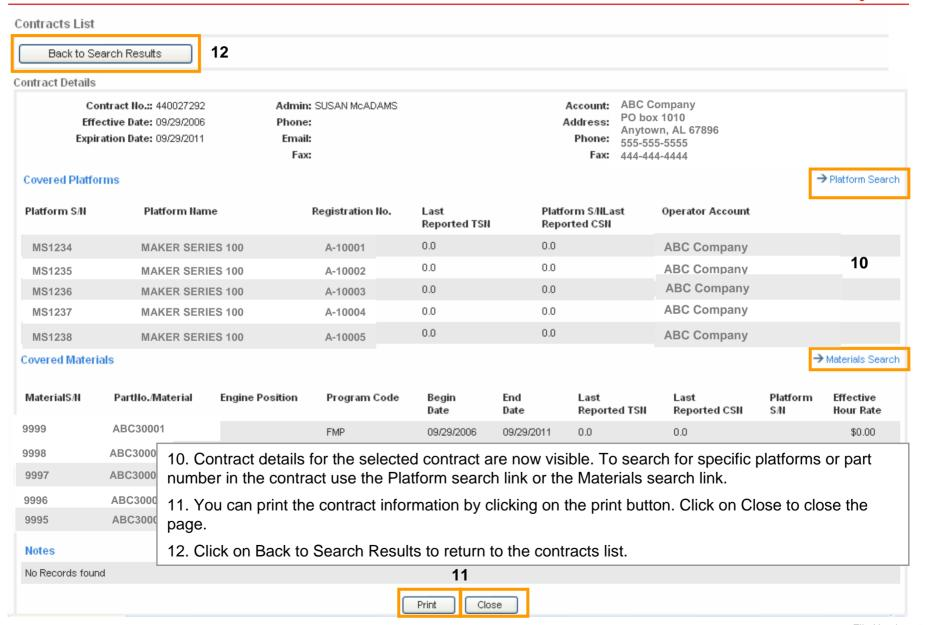
Results 1 of 14		Number of Results per Page 30				
Contract IIo.	Legacy Contract No.	Effective Date	Expiration Date	Account	<u>Status</u>	
440027255	1234552	01/26/2001	02/19/2010	ABC Company	Open	Rate Escalation
140027269	1234589	02/01/2003	02/01/2013	ABC Company	Open	Rate Escalation
440027273	1223458	01/19/2004	01/19/2014	ABC Company	Open	Rate Escalation
140027274	1234444	12/28/2003	10/26/2012	ABC Company	Open	Rate Escalation
140027287	1234555	11/30/2005	11/30/2015	ABC Company	Open	Rate Escalation
140027290	1234666	01/06/2006	01/06/2011	ABC Company	Open	Rate Escalation
440027292	9 1234777	09/29/2006	09/29/2011	ABC Company	Open	Rate Escalation

A list of contracts is returned. Click on rate escalation to see any rate escalations associated with the contract.

9. Click on the contract number to view the contract.

## **View Contract Summaries**

#### **Honeywell**



# **Summary**

- Use MyAerospace to:
  - Report usage
  - Make payments
  - View invoices
  - View contract summaries
- For assistance contact:
  - US and Canada : 1-866-524-2677
  - International: 1-602-365-2576
  - Fax: 1-602-365-5313